

REPUBLIC OF TURKEY MINISTRY OF FOOD, AGRICULTURE AND LIVESTOCK



Field Experiences on LSD Vaccination in TURKEY

Dr. Esra SATIR

National Reference Laboratory for LSD and SGP

Pendik Veterinary Control Institute

İstanbul/TURKEY

Third Meeting (LSD 3)
Standing Group of Experts on Lumpy Skin Disease
in South-East Europe
under the GF-TADs umbrella
12-13 December 2016, İSTANBUL, TURKEY





Situation & Activities (in 2013)

> LSD control strategy;

Veterinary Services, Plant Health, Food and Feed Law no: 5996 and in compliance with Council Directive 92/119/EEC except slaughtering.

- ✓ Restriction, Quarantine, Sampling, Diagnosis
- ✓ Control of animal movements
- ✓ Cleaning and Disinfection in outbreak areas
- ✓ Insect control
- ✓ Vaccination in outbreak area.

Vaccine

- ➤ Because of antigenic homology and cross-protection between sheep pox, goat pox and LSD virus, any of these viruses can be used as a vaccine strain to protect cattle against LSD.
- Four live attenuated capripox virus strains are used for vaccine production(OIE, 2010).
 - ✓ Kenyan sheep pox
 - ✓ Yugoslavian RM 65
 - ✓ Romanian sheep pox
 - ✓ South African Neethling strains





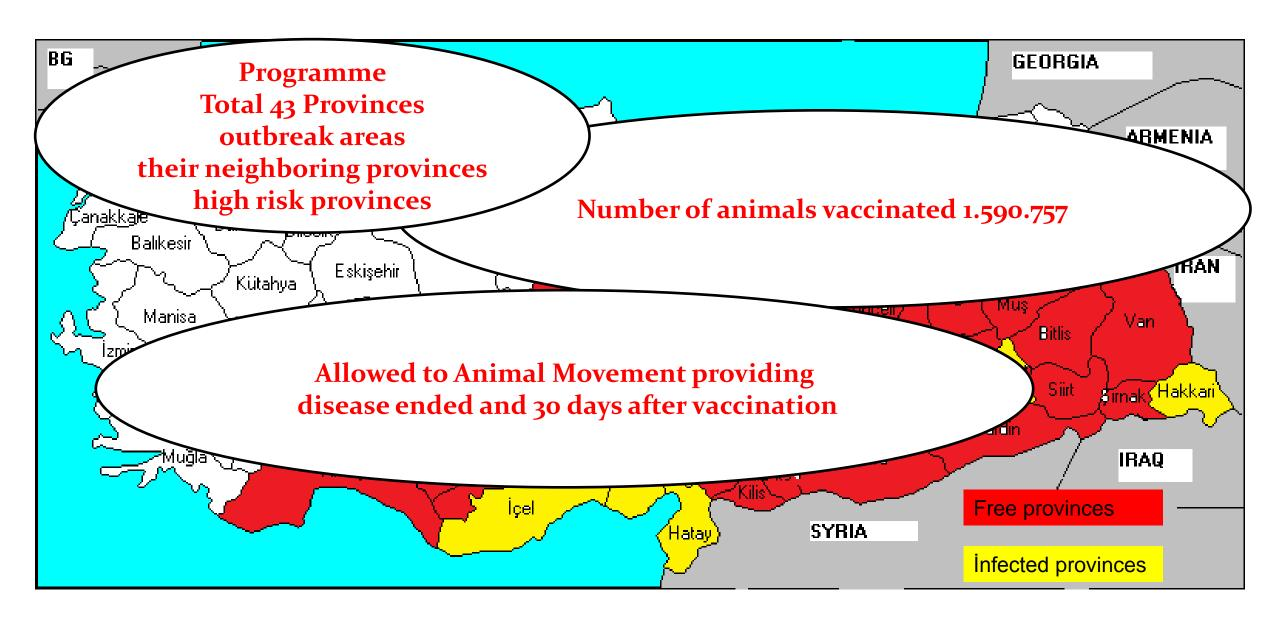
LSD Vaccination

- In 1975, Sheep and Goat Pox disease occured in Bakırköy district of İstanbul. The local strain (Bakırköy strain) isolated from outbreak by Pendik Veterinary Control Institute.
- ➤ After 65 passages in primary lamb kidney cell culture, vaccine strain attenuated and lyophilized. This vaccine (Penpox-M) contains at least TCID₅₀ 10^{2,5} viruses per dose and it is still currently in use against LSD.
- In 2013, Penpox M used one dose (10^{2,5} TCID) per cattle as OIE Manual remarked.

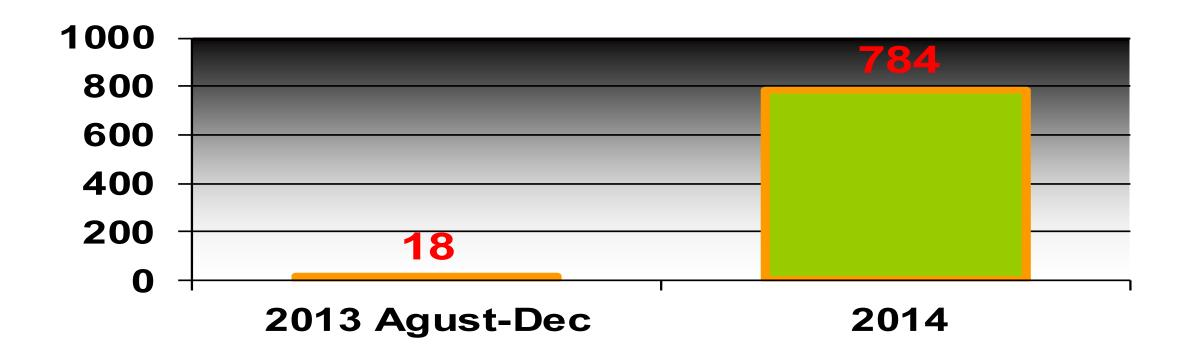
Situation & Activities (in 2014)

- ➤ Payment of compensation (2014)
- ✓ Eradication of the disease and may occur as a result of loss compensation in 2014 was added to the list of compensation diseases
- ✓ Positive laboratory result and clinically symptomatic animals in outbreak zone compensated to the owners (50 % of the animal value)

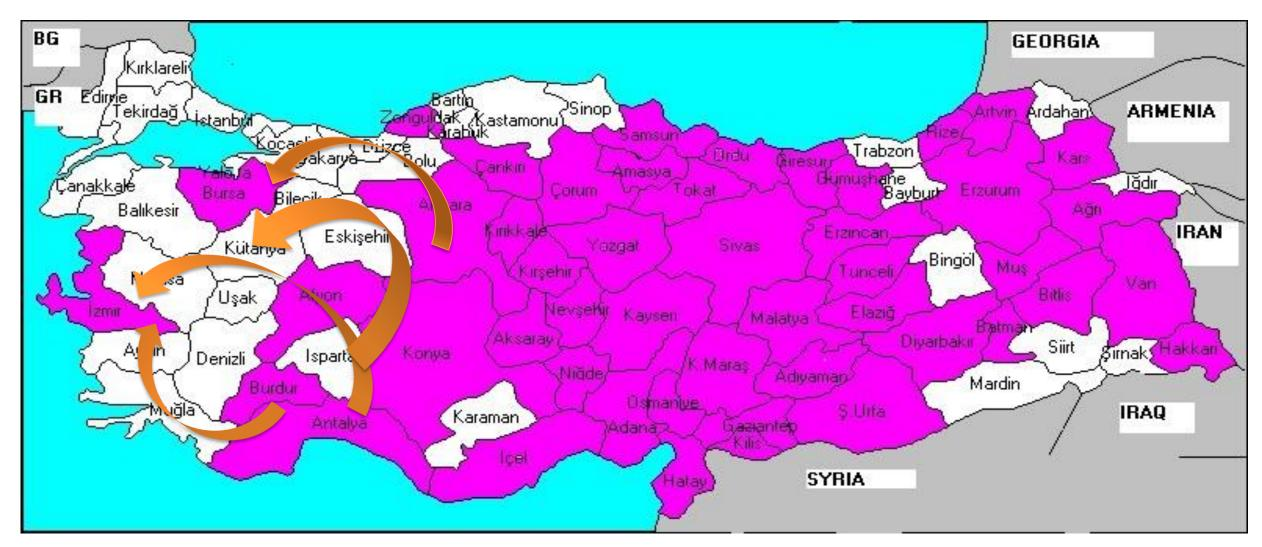
Vaccination Zone in 2014



LSD Outbreaks & Years (2013-2014)



LSD Outbreaks (2014)



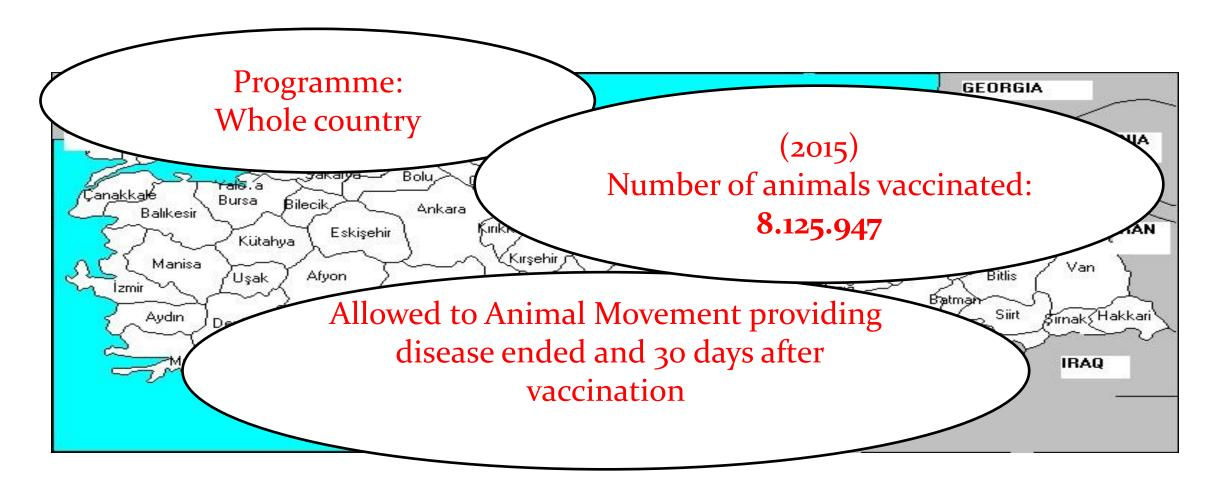
Observation and Evaluation of 2014

- > Some vaccinated animal was sick after vaccination;
 - ✓ Animals in the incubation period of disease
 - ✓ Biological properties (Lactation, pregnancy, weak body condition) are very effect to occur the LSD; Predispose factors
 - ✓ The intencity of the outbreaks in region is an other factor.
 - ✓ Vaccination failure(cold chain, sunlight...)
- > **Subcilinical infected animals** (after the quarantina period (30 days) the animals are allowed to move from the outbreaks areas) is a source of tranmission of the disease.
- Kurban festival is a potential risk for transmisson of the LSD to far away and control measures should be increased in this period.
- Climatic changes and geografical status are very effected to occurance of the disease (long summers and late coming winter, wetlands, altitude, plant cover)

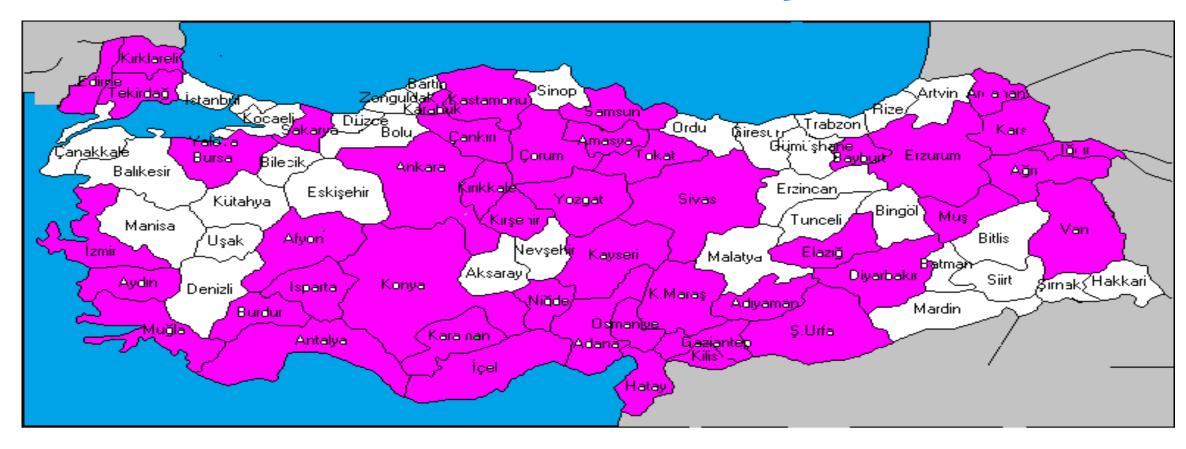
Situation & Activities (2015)

- ➤ **All provinces in Turkey were included in the vaccination campaign**. Vaccination determined by each local authority (because of differences between their climate conditions, geografical status and housbandry sytem)
- > Vaccine dose was increased to 3 times doses sheep and goat pox vaccine (Penpox)
- ➤ **Vaccination campaign was planned for all cattle populations** (older than 3 months and under 9 months pregnant)
- > Compensation rate of 2015 was raised from %50 to % 100.
- Control of vaccination before animal movement after the completion of the vaccination campaign

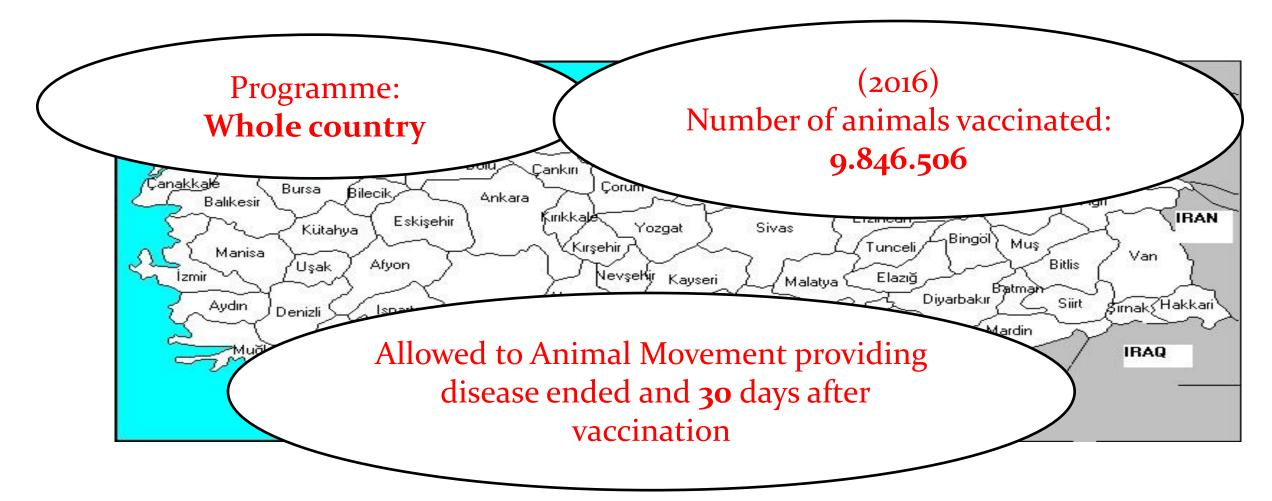
Vaccination Zone 2015



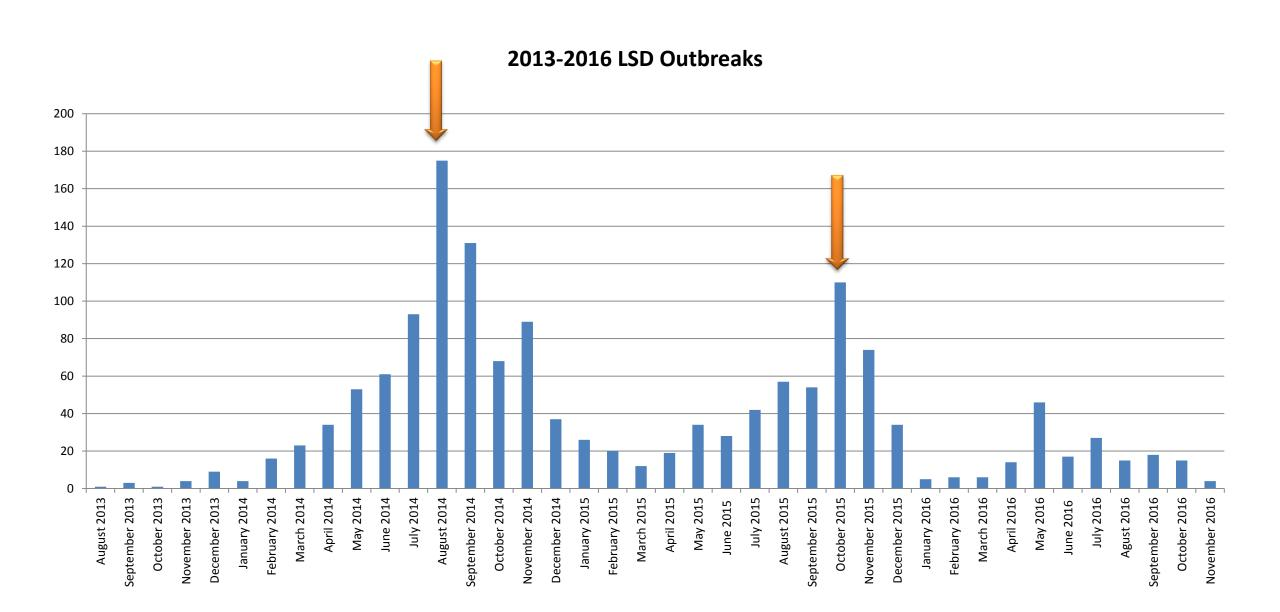
LSD Outbreaks (2015)



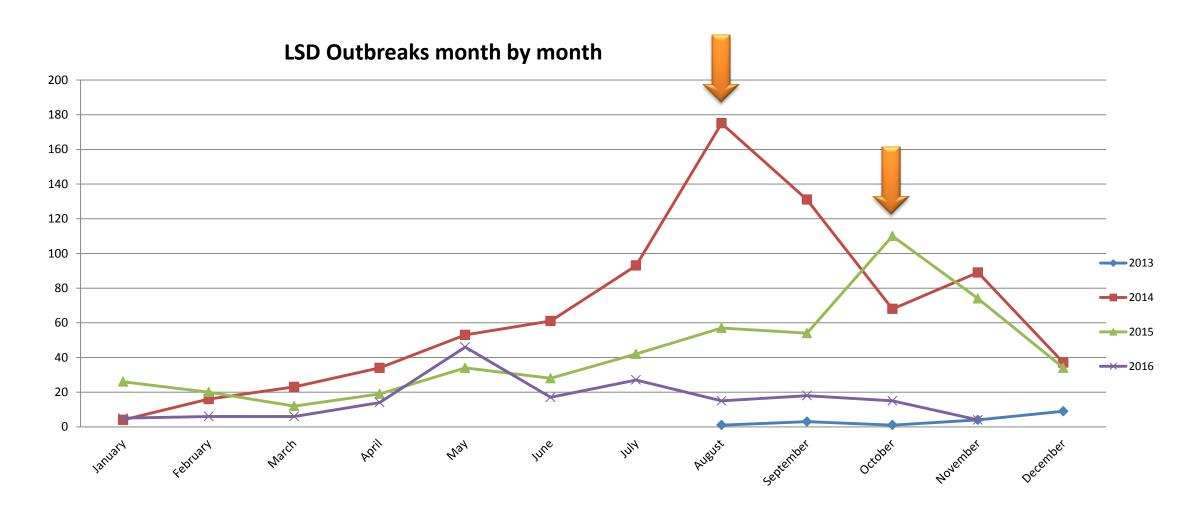
Situation & Activities (2016)



Monthly LSD reports from 2013 to 2016



LSD outbreaks month by month between 2013 - 2016



Early outbreak in Turkey

Province	District	Village	# exposed cattle	# Infected Cattle	# Dead Cattle	Morbidity (%)	Mortality (%)
Kahraman							
maraș	Elbistan	Çatova	17	10	4	58,8	23,5
Kahraman							
maraș	Elbistan	Çatova	6	1	О	16,7	0,0
Kahraman							
maraș	Elbistan	Çatova	15	5	О	33,3	0,0
Kahraman							
maraș	Elbistan	Kalealtı	7	1	О	14,3	0,0
Batman							
	Gerçüş	Karalan	190	13	8	6,8	4,2







Evaluation of Penpox M Vaccine based on one dose

Risk factor	Category	Population at risk	Diseased	Incidence risk	p-value
	<24	347	4	1.15	p<0.001
Age (months)	24-48	193	14	7.25	
Age (months)	>48	199	31	15.58	
	Total	739	49	6.63	
	Male	207	3	1.45	p<0.001
Gender*	Female	514	46	8.95	
	Total	721	49	6.8o	
	Local	129	9	6.98	p>0.05
Prood	European	254	20	7.87	
Breed	Cross	356	20	5.62	
	Total	739	49	6.63	
Vaccination	Yes	399	17	4.26	p=0.005
	No	340	32	9.41	
	Total	739	49	6.63	

- ➤ In questionnaires, detailed data (individual biodata): 39 dairy farms, 739 animals in 16 villages .
- Vaccination status data was collected from the farms 7074 animals in the same villages.
- ➤ 49 sick animals
 - ✓ 20 animals unvacc.
 - ✓ 29 animals become ill after vacc.
 - ✓ 17 animals become ill within 28 days after vacc.
 - ✓ 12 animals become ill after next 28 days or more after vacc.

- > Study area: Villages where LSD occurred in district level
- District level screenning

$$Efficacy = \frac{ARU - ARV}{ARU} \times 100$$

Three dose vaccine efficacy in 2015					
Uzunköprü District, Edirne Province					
#cattle	#vaccinated	#unvaccinated	#Total		
İnfected	35	20	55		
Noninfected	6581	19	6600		
Total	6616	39	6655		
Efficacy(%)	98,96	Morbidity(%)	0.5		

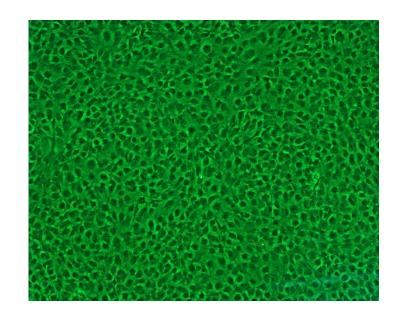
One dose vaccine efficacy in 2014					
Yahyalı District, Kayseri Province					
#cattle #vaccinated #unvaccinated					
İnfected	17	32	49		
Noninfected	6836	928	7764		
Total	6853	960	7813		
Efficacy(%)	92,56	Morbidity(%)	0,2		

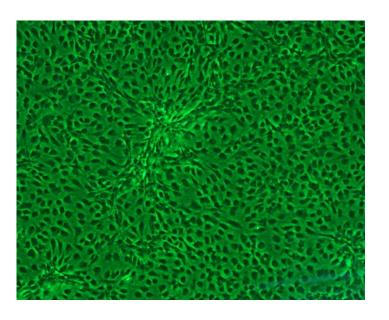
Three dose vaccine efficacy in 2016					
Foça District, İzmir Province					
#cattle	#vaccinated	#unvaccinated	#Total		
İnfected	34	11	45		
Noninfected	1426	0	1426		
Total	1460	11	1471		
Efficacy(%)	97,67	Morbidity(%)	0.2		

Clinical Symptom After Vaccination

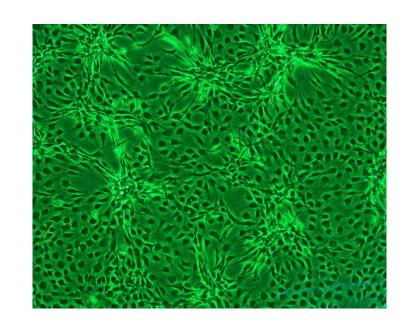


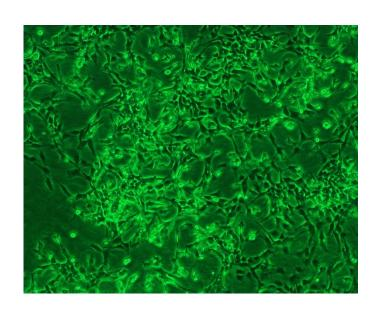






Isolation And Attenuaiton Study





1.,2., 3. And 4. Days After Inoculation Bovine Dermis Cell Lines

Request Project Of Vaccine Efficacy Study

- > «The use of Bakırköy sheep and goat pox virus vaccine strain for LSD of cattle and the investigation of immun response»
- ➤ Penpox-M is needed to reveal efficacy, effective dose and the duration of immunity in large animal populations by scientific studies.



Field Observations in Turkey

- ➤ In winter 2014 also 2015, outbreaks was continued slightly.
- > Outbreaks were seen close or far from water sources.
- LSD outbreaks also occurred at **all heights** varying between 50 m to 1300 m by difference in Turkey.
- ➤ This could be evidence that LSDV can be transmitted by other vector or by other ways which can survive in the environment for a long time or different conditions or different vector???

Experiences

- ✓ **Vaccination is the** most important measure
 - ✓ Rate of vaccination (80-90%) and vaccination time (BEFORE VECTORAL ACTIVITY)
- ✓ **Clinical survey** must be done periodically.
- ✓ Early detection and confirmation, culled and other control measures should be applied **very quicly**.
- ✓ **Control of animal movement** very important especially for subclinical infected and infected in incubation period animals.
- ✓ Vector control??

By the end of June 2016, active and finished outbreaks in Turkey



Acknowledgements

- Esra SATIR, Serdar UZAR, Ayşe PARMAKSIZ, Hakan ENÜL, Orbay SAYI, Pendik Veterinary Control Institute.
- > Özhan TÜRKYILMAZ, Cihangir GÜMÜŞTEPE, Sezai CİBELİK, General Directorate of Food and Control, Ministry of Food, Agriculture and Livestock.
- ➤ İstanbul Directorate of Provincial Food Agriculture and Livestock
- > Nazan TÜRKASLAN Edirne Directorate of Provincial Food Agriculture and Livestock
- Ergün TUĞLUK, Kayseri Directorate of Provincial Food Agriculture and Livestock





THANKS FOR LISTENING

Contact:

Republic of Turkey
Ministry of Food, Agriculture and Livestock
Eskişehir Yolu 9.Km., Lodumlu / ANKARA
www.tarim.gov.tr

